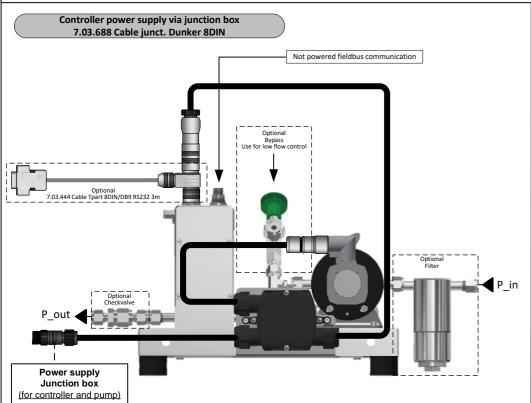


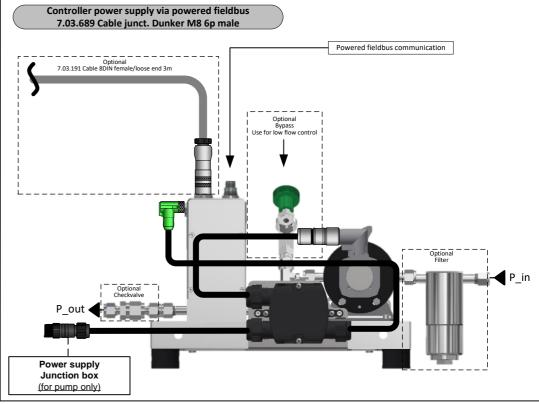
Doc.nr.: 9.16.239D

Date: 19-07-2021

M13+M14 with Dunkermotor BG-series

Hook-up diagram

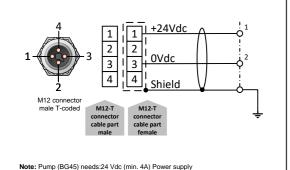




When connecting the system to other devices, be sure that the integrity of the shielding is not affected. Do not use unshielded wire terminals. Keep unconnected wire ends isolated.

Power supply Junction box

Hook-up diagrams



Fieldbus hook-up for mini CORI-FLOW M13 can be downloaded at:

https://www.bronkhorst.com/int/products/liquid-flow/mini-cori-flow/m13/

Fieldbus hook-up for mini CORI-FLOW M14 can be downloaded at:

https://www.bronkhorst.com/int/products/liquid-flow/mini-cori-flow/m14/